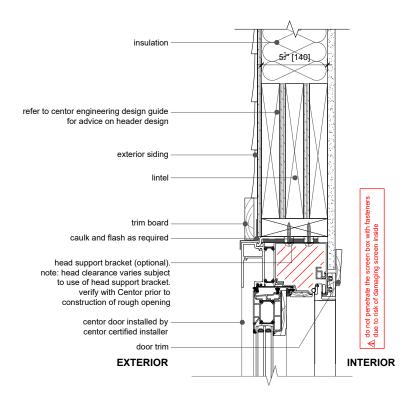
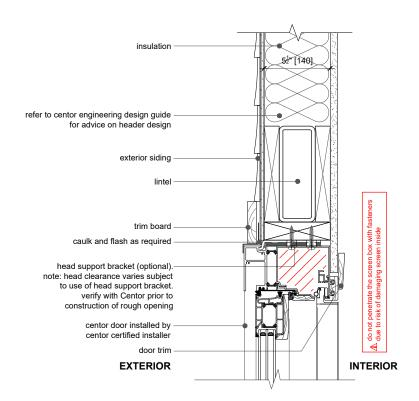


## 1 jamb detail plan

1 1/2"= 1'-0"





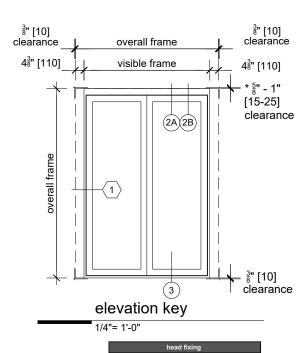
## 2a head detail section

1 1/2"= 1'-0"

CENTOR recommends that the advice of qualified engineer is followed for the header design of all openings particularly where the width of the opening is greater than 12 ft. Refer to CENTOR's "Engineering Design Guide" for more information.

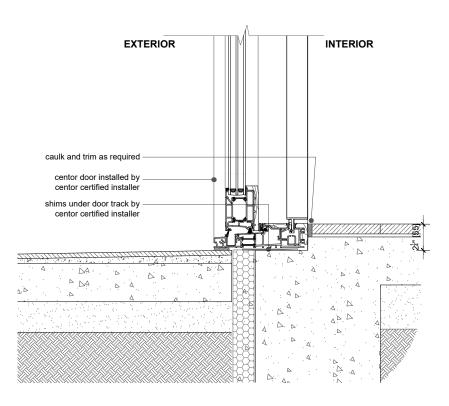
## 2b head detail section

1 1/2"= 1'-0"



		through carrier channel	through head bracket
	head clearance	5/8"	1"
	sill clearance	3/8"	3/8"
	jamb clearance	3/8"	3/8"

## typical rough opening clearances



3 sill detail
1 1/2"= 1'-0"

 Date
 10 March 2022
 Pages
 1 of 1
 Page size tabloid

 Dwg no
 CD\_NAM\_200.02
 Scale
 1 1/2" = 1'-0"
 Revision
 D

