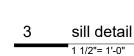


2 head detail section

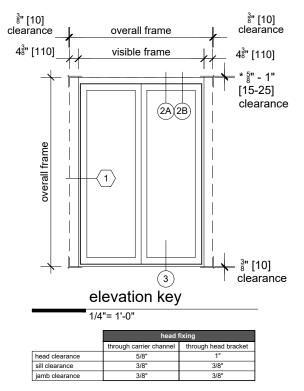
1 1/2"= 1'-0"

CENTOR recommends that the advice of qualified engineer is followed for the header design of all openings particularly where the width of the opening is greater than 12 ft. Refer to CENTOR's "Engineering Design Guide" for more information.

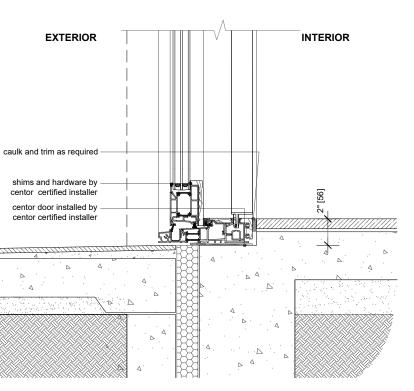


Date	10 March 2022	Pages
Dwg no	CD NAM 200.04	Scale

200 Series CMU Brick Facade - Folding Door







1 of 1 1 1/2" = 1'-0" Page size tabloid Revision D

centor